
SEGA

# ロ じ S E G A S E





#### WARNINGS

#### READ BEFORE USING YOUR SEGA VIDEO GAME SYSTEM

#### EPILEPSY WARNING

A very small percentage of individuals may experience epileptic seizures when exposed to certain light patterns or flashing lights. Exposure to certain patterns or backgrounds on a television screen or while playing video games may induce an epileptic seizure in these individuals. Certain conditions may induce undetected epileptic symptoms even in persons who have no history of prior seizures or epilepsy. If you, or anyone in your family, has an epileptic condition, consult your physician prior to playing. If you experience any of the following symptoms while playing a video game — dizziness, altered vision, eye or muscle twitches, disorientation, loss of awareness, any involuntary movement or convulsions — IMMEDIATELY discontinue use and consult your physician before resuming play.

#### PROJECTION TELEVISION WARNING

Still pictures or images may cause permanent picture-tube damage or mark the phosphor of the CRT. Avoid repeated or extended use of video games on large-screen projection televisions.

#### SEGA CD VIDEO GAME USE

This CD-ROM can only be used with the Sega CD system. Do not attempt to play this CD-ROM on any other CD player; doing so may damage the headphones and speakers.

This game is licensed by Sega for home play on the Sega CD system only. Unauthorized copying, reproduction, rental, public performance or broadcast of this game is a violation of applicable laws.

The characters and events portrayed in this game are purely fictional. Any similarity to other persons, living or dead, is purely coincidental.

#### ABOUT AUDIO CONNECTORS - ORIGINAL SEGA CD MODEL

- If your Audio connection is made from the Sega CD to your television, you must use the Mixing Cable to connect the Headphone output jack on the front of the Genesis to the Mixing input jack on the rear of the Sega CD.
- If your Audio connection is made from the Genesis to the television (using either the RF cable or a Video Monitor cable), do not use the Mixing Cable.

#### **ESRB RATING**

This product has been rated by the Entertainment Software Rating board. For information about the ESRB rating, or to comment about the appropriateness of the rating, please contact the ESRB at 1-800-771-3772.

#### FOR GAME PLAY HELP, CALL 1-415-591-PLAY

VISIT THE SEGA WEB FOR MORE INFORMATION AT HTTP://WWW. SEGAOA.COM

For French Instructions, please call: Instructions en français, téléphoner au: 1-800-872-7342



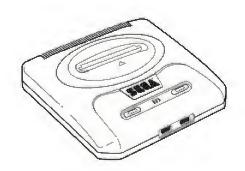
#### CONTENTS

Starting Up	2
Who's in Control?	3
Wirehead	4
Who's Who?	5
Directional Controls	7
Multiple Paths1	0
Credits1	4

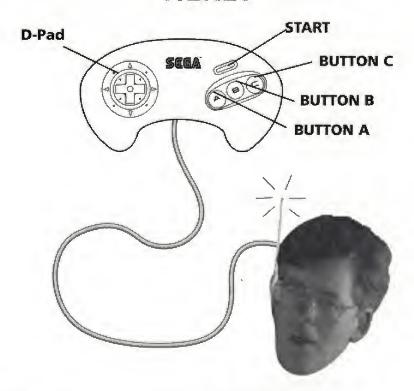
SEGA GAMEPLAY HOTLINE 1-415-591-PLAY

#### STARTING UP

- Set up your Sega CD and Sega Genesis™ systems and plug in control pad 1.
- Turn on your TV or monitor, and then turn on your Genesis.
   The Sega CD logo should appear.
   NOTE: If nothing appears on screen, turn the system OFF, make sure it is set up correctly, and then turn it ON again.
- Open the disc tray or CD door. Place the game disc into the disc tray, label side up. Close the tray or CD door.
- 4. If the Sega CD logo is on screen, press START to begin the game. If the control panel is on screen, move the cursor to the CD-ROM button and press BUTTON A, B or C to begin. NOTE: If the disc is already in the Sega CD when you turn it on, the game will begin automatically after a few moments.
- 5. Press START to display the Start screen.



## WHO'S REALLY IN CONTROL HERE?



BUTTON	ACTION
START	Starts/pauses game
<b>D-PAD</b> in any direction.	LEFT, STRAIGHT or RIGHT
BUTTON A	Punch
BUTTON B	Kick

# WIREHAD

At one time, there was nothing special about Ned Hubbard. He was a mild-mannered history teacher, an avid stamp collector, and a birdwatcher. He was also the husband of the town librarian, Sally and the proud father of Lisa and Max. Now, there is no such thing as a normal day for Ned Hubbard.

Since the accident, Ned has been wired a little differently. Now, with a tiny computer chip in his brain, he's at the mercy of anyone holding his controller. [And Dr. Slitcon, the evil biotech engineer is after it.] But that's nothing compared to what happens when the controller falls into the hands of his family....




#### WHO'S WHO?



Ned is a 20 something year old history professor at a local high school. He's got a lot of great ideas just waiting to see the light of day. The only problem is, he's afraid of his own shadow. Someday, he'll build up enough courage to tell EVERYONE just where they can go.



Dr Oja specializes in Biotechnology and neurosurgery. Unfortunately, everyone around him wants to turn a profit from his creations.



Dr. Slitcon is an International Biotech engineer with only one thing on his mind--POWER. He won't let anyone or anything stand in his way.



Laura's a cub reporter going after her first big story. She really cares about Wirehead and works with the Player and Max to save him.



RIP is a "freelance operative" who has no scruples and even less allegiance to his country. He'll work for the highest bidder, no matter what rock they crawl out from under. He's fast, clever and good at disguises.



Sticks is a mercenary and RIP'S sidekick.

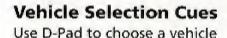


Heels is DROP DEAD GORGEOUS. She's also a bounty hunter hired by Dr. Slitcon to find Wirehead. She's armed and dangerous from head to toe.

#### **DIRECTIONAL CONTROLS**

#### **Movement Cues**

Every time these arrows appear, you must make a selection! If you make an incorrect choice, the arrow will appear darkened



#### **Fight Control Cues**

Help Ned get out of a heap of trouble by selecting either A:Punch B:Kick





#### **LIVES AND CONTINUES**

You have 3 batteries (continues) and 3 charges per battery (lives). Each of these boxes represents one life. Watch the data readout. When your battery runs out, you become a headline



#### **MULTIPLE PATHS**

Sometimes there's more than one way out of a dangerous situation..but not always...





...And the wrong choice could cost you your life....



#### **WIREHEAD CREDITS**

Written/Directed by Wirehead Laura Heels Dr. Oja Dr. Slitcon Rip Sticks Sally Lisa Max Sheriff Deputy Cowboy #1 Cowboy #2 Cowboy #3 Cowgirl #1 Cowgirl #2 Cowgirl #3 Jeep Girl Slitcon Assistant Stunt Coordinator Stunt Performers

James Riley Steve Witting Leah Lail Natasha Pavlova John Fujioka Vaugen Armstrong Stephen Davies Sonny Surowiec Carol Whiteman Paige Heuser Joe Jutt James Bell Malcolm Stewart Christopher Turner **Dorwin Horst** Wallis Horst Dorothy Fehr Sarah Richardson Rachel Hayward Mikka Dargel Dean Choe David Jacox Jr. Charles Andre Rick Pearce Ernie Jackson Dean Choe Fiona Roeske Jacob Rupp George Josef Yves Cameron Vanessa Paris

Brad Loree

#### WIREHEAD CREDITS

#### Stunt Performers

Casting Sue Unit Prod. Mgr. Dirs. of Photography

> Edited by Produced by 1st Asst. Director 2nd Asst. Director Prod. Coordinator Focus Pullers

> > Clapper/Loader

Video Assistant
Key Grip
Best Boy Grip
Third Grip
Gaffer
Best Boy
Lamp Operator
Genny Operator
Sound Mixer
Boom Operator
Music Composed by
Art Director

Elaina Gavbli, Mellissa Stubbs Michael Mitchell, Colin Hosu Dawn Stoffer, Fred Perron Cotton Mather, Alex Green Kim Sheppard, Tony McRelli Kirk Jarret, Danny Virtue Rosemary Weldon Van Slee James Goff Martin Bernard Salzmann Daniel Nowak Sloan Klevin Michael Mullally Blair Roth Koa Padolsky Laurie McLav Kevin Hall Holly Gregory Marty Naucler lan Seabrook David Bercovici Tony Myland Steve Larson Irwin Figuera Paul Slatter George Campell Steve Clarke Paul Eougie Jefry McLean Martin Borycki

Jim Dunn, Michael Langlois

#### WIREHEAD CREDITS

Set Decorator
Set Dresser
Props Master
Second Props
Third Props
Location Managers

Asst. Location Mgr. Location Scout Location P.A. Special Effects Coord. Special Effects Asst. Wardrobe Stylist Wardrobe Asst. Make up Artist Hair Stylist Third Asst. Director Trainee Asst. Dir. Production Asst. First Aid/Craft Serv. Office Asst. Picture Car Coord. Transport, Coord. Driver Captain Drivers

Post Prod. Supervisor Colorist Color Correcting Audio Design Online Editor Programming by

Paul Hanlon Alexander Greig Mark Hughes Jason Lancels Trevor Wise Greg Jackson Dan Redford Joel Hurley John Penhall Darcy Wild Al Benjamin Rae Reedyk Wellie Davis Debbie Schfeiser Delina Sheppard Frederick London J.P. Holecka Glen Bottomley Claire Welch Lisa Chalmers Hayley E. Wilson Don Bell Dave Fisher Malcolm Jones Peter Pantages Simon Alexander Troy Bassett Ken Cathro Ernie Moser Achim Kapitza

George Bondheim

Ron Kearney

Ewan Deane

James Fisher

Mike Ross

#### WIREHEAD CREDITS

Add. Programming

Colin Hogg

Simon Morris

Mark Kirkby

Elliot Simon Gay

Graphics by Sega Producer Sega Asst. Producers

Joe Lewis

Tony Van

Vy Nong

Digital Compression Product Manager **Product Specialist**  **Greg Beckstead** Katy Weathers

John Garner

Game Testing

Clint Dyer

Sega Of America

**Testing Department** 

Lead Testers

Jeff Loney

Abe Navarro

Jav Vo

Game Guide

Hillary Clayson Loeb

Gary Ferster

Special Thanks

Jef Feltman

Larry Loth

Willie Mancero Luis Arquero

Pacific Video Resources

Facilities Provided Pacific Video Canada

Gastown Post & Transfer Airwaves Sound Design

Northwest Imaging & FX

Creative Animal Talent

Koda the Bear Provided by Trained by

Mark Weiner

#### LIMITED WARRANTY

Sega of America, Inc. warrants to the original consumer purchaser that the Sega CD compact disc shall be free from defects in material and workmanship for a period of 90 days from the date of purchase. If a defect covered by this limited warranty occurs during this 90-day warranty period, Sega will repair or replace the defective compact disc at its option, free of charge. This limited warranty does not apply if the defects have been caused by negligence, accident, unreasonable use, modification, tampering or any other causes not related to defective materials or workmanship.

To receive U.S. warranty service, call the Sega Consumer Service Department at: 1-800-USA-SEGA

To receive Canadian warranty service, call the Sega Canadian Consumer Service 1-800-872-7342 Department at:

DO NOT RETURN YOUR SEGA CD COMPACT DISC TO YOUR RETAIL SELLER. Return the compact disc to Sega Consumer Service. Please call first for further information. If the Sega technician is unable to solve the problem by phone, he or she will provide you with instructions on returning your defective disc to Sega. The cost of returning the disc to Sega's Service Center shall be paid by the purchaser.

#### REPAIRS AFTER EXPIRATION OF WARRANTY

If your Sega CD compact disc requires repairs after termination of the 90-day limited warranty period, you may contact the Sega Consumer Service Department at the number listed above. If the technician is unable to solve the problem by phone, he or she will advise you of the estimated cost of repair. If you elect to have the repair done, you will need to return the defective merchandise, freight prepaid and insured against loss or damage, to Sega's Service Center with an enclosed check or money order payable to Sega of America, Inc., for the amount of the cost estimate provided to you by the technician. If, after inspection, it is determined that your compact disc cannot be repaired, it will be returned to you and your payment will be refunded.

#### LIMITATIONS ON WARRANTY

Any applicable implied warranties, including warranties of merchantability and fitness for a particular purpose, are hereby limited to 90 days from the date of purchase and are subject to the conditions set forth herein. In no event shall Sega of America, Inc., be liable for consequential or incidental damages resulting from the breach of any express or implied warranties.

The provisions of this limited warranty are valid in the United States only. Some states do not allow limitations on how long an implied warranty lasts, or exclusion of consequential or incidental damages, so the above limitation or exclusion may not apply to you. This warranty provides you with specific legal rights. You may have other rights which vary from state to state.

HA	NDL	INC	YOUR	COM	PACT	DISC
10 11 27 30 1		11 71 7	1 2 6 6 1 6 7	A REPORT	250	171.75

The Sega CD compact disc is intended for use exclusively on the Sega CD system.
Avoid bending the disc. Do not touch, smudge or scratch its surface.
Do not leave the disc in direct sunlight or near a radiator or other source of heat.
Always store the disc in its protective case.

### -FAHRENHEIT

#### THISIS still alive in Digital there; But they won't be

People are there! But

for long if you don't rescue them! Leading the Fire Fighters from Company 13 into the blaze. you've got to find the victims trapped inside and make it out alive!

Thick with smoke, and nearly 1,000 degrees near the ceiling. there's danger around every turn! Open the wrong door and vou're toast.



To find the victims, you've got to make lightning fast decisions, overcome hazards, chainsaw through doors, and

explore secret passagewaysall before your oxygen runs out!.



Three different challenges-a house engulfed in flames, a blazing hotel with 112 rooms, and a huge university booby-trapped by a crazed nuclear physicist.

NOW AVAILABLE ON SEGA CD AND 32X CD!

